

Stop using a golf car to do the work of a utility vehicle! Choose a purpose-built utility vehicle designed to carry up to 1,100 lbs.

Vehicles with internal combustion engines are noisy and dirty. The Utilitruck is PURE ELECTRIC and operates equally well indoors or out. With many options available there is a Utilitruck waiting to be configured for your unique application.





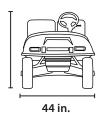
BUILT FOR WORK



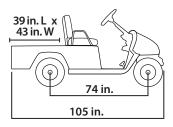
Dimensions

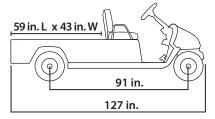
Step Height: 12 in.
Load Bed Height: 26 in.

Ground Clearance: 4.25 in.



47 in.





NAMES OF THE OWNER OWNER OF THE OWNER OWN

Performance	Short	Long
Max Speed Forward:	18 MPH	
Turning Radius:	Curb to curb - 276 in.	Curb to curb - 315 in.
Range 1:	Up to 40 miles	Up to 35 miles
eight & Capacity	,	
Vehicle Weight :	1,200 lbs.	1,450 lbs.
Rated Capacity 2:	1,1	00 lbs.
Power Train		
Motor:	Totally enclosed, NEMA class H temperature rated, separately-excited motor	
Horsepower:	15.3 HP @ 1750 rpm	
Batteries:	Six 8 volt, heavy duty, 170 amp hour deep cycle	
Charger:	Built-in, micro-processor controlled, fully sealed, global, 110 - 240 VAC, 50/60 HZ	
Controller Type:	Programmable, solid state, reduced speed reverse with diagnostic LED & calibrator interface	
Controller Rating:	400 amp	
Motor Braking Mode:	Regenerative and pedal proportional braking with top speed limiting	
Directional Control:	Dash-mounted safety directional keyswitch	
Drive Unit/Differential:	Direct drive, oil bath, helical gears, 10.35:1 final drive ratio	
Body		
Passenger Capacity:	Two	
Seating:	Bench style seat, marine grade vinyl	
Body:	Front – Rhino-Tuff™ molded polymer Re	ear –14-gauge steel with diamond plate flatbed
Lighting:	Optional reflectors/ Head / Tail / Brake lights	
Accessories:	Dash mounted keyswitch; forward & reverse selector; Battery discharge indicator; horn; reverse warning alarm	
Chassis		
Frame:	High strength tubular steel frame, electrostatically powder coated	
Steering:	Automotive rack and pinion	
Brakes:	Auto adjusting, dual mechanical rear drum, parking brake automatically releases	
Suspension:	Front – Center mounted independent multi-leaf spring with dual shock absorbers Rear– Independent dual coil springs and shock absorbers	
Tires:	5.70" x 8", pneumatic, 6-ply rating, load range C	

Features, options, specifications, color availability and model designation are subject to change without notice. Some vehicles are pictured with options that may be available at extra cost or may not be available on some models. Ask your dealer about the availability of options and verify that the vehicle you order includes the equipment you require.

1 Range will vary depending on temperature, grade, payload and driving style. | 2 Rated Capacity Includes personnel, cargo, options and accessories.

All specifications are subject to change without notice.

Columbia Vehicle Group, Inc.





